

WHO IS NEBRASKA CATTLEMEN?

Nebraska Cattlemen is a grassroots policy organization governed by the NC Board of Directors and committed to protecting the interests of Nebraska's beef cattle producers. Join us to work alongside the various sectors of our industry to shape policy, get involved with your local affiliate, and grow in your knowledge of the cattle community.

CORE IDEALS

- Provide a strong voice for the cattle community at the local, state, and federal levels
- Promote policies to protect Nebraska beef producers' freedom to operate and improve their prospects for prosperity, sustainability, and profitability
- Provide necessary resources to members in their continuing quest to be world-class beef producers

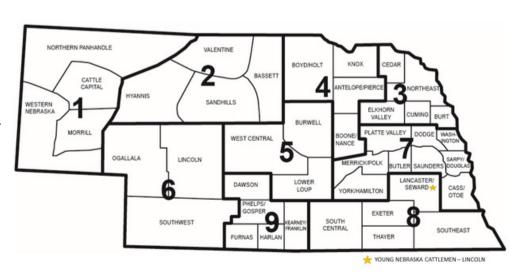
MEMBER BENEFITS

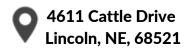
- Influence legislation impacting the beef cattle industry
- Receive subscriptions to the Nebraska Cattleman magazine and NC Chronicle e-newsletter
- Registration discounts on Nebraska Cattlemen Annual Convention and Midyear Meeting
- Access to Nebraska Cattlemen's exclusive member services- the Market Reporting Service and the Nebraska Cattlemen Insurance Group

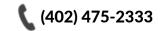
In any business, you have responsibilities. In the cattle business, belonging to Nebraska Cattlemen is one of them.

AFFILIATES

Nebraska Cattlemen's 43 affiliates are divided into nine regions across the state. Your membership dues include a \$10 rebate to your local affiliate.







MEMBERSHIP APPLICATION



The investment in Nebraska Cattlemen is based on fair share dues. Fair share dues allow for all sizes of businesses to participate. Payments of NC/NCBA Dues are tax deductible for most active members as a business expense. NC estimates 15% of the dues payment is not deductible as a business expense due to our direct lobbying activities on behalf of members- please check with your tax professional.

COUNCIL MEMBERSHIP- voting				STUDENT MEMBERSHIP- Under 24 years of age- voting		
Cow-Calf	Farmer Stoo	kman	Seedstock	NCBA	NC	
# of Head	NC/NCBA, Local		NC &Local	\$53/Annually	\$25 - one time fee	
0-100	\$275.00		\$115.00	BIRTHDATE:	TOTAL: \$	
101-250	\$472.50		\$152.50	SUPPORTING MEMBERSHIP- non-voting membership,		
251-500	\$692.50		\$212.50	non-owners of livestock and local businesses		
501-750	\$980.50		\$287.50	NC/NCBA/Local	NC & Local	
751-1000	\$1,322	.50	\$362.50	\$260	\$150	
1001-1250	\$1,664.50		\$437.50	TOTAL: \$		
1251-1500	\$2,005	.50	\$512.50	ASSOCIATE MEMBERSHIP-		
1501-1750	\$2,347.	.50	\$587.50	UNIFIED VOTE ON ALLIED INDUSTRIES COUNCIL		
1751-2000	\$2,689.	.50	\$662.50	NC/NCBA/LOCAL	NC/LOCAL	
2001 & up	\$2,727+ addt'l I		\$700+.30/ addt'l hd	\$560	\$400	
		Т	OTAL: \$		TOTAL: \$	
# of Head Capacity billing Monthly Quarterly Semi-Annual Annual				Nebraska Cattlewomen membership-included with NC membership dues. OPT-OUT of Seedstock, Feedlot, and		
frequency:				Associate directories.		
Capacity Dues		Placement Billing		Donation to NC Political Action Committee \$		
# of head X \$1.15 Total: \$		# of head X \$0.58 Total: \$				
CONTACT INFORM	MATION					
Primary Contact Business Na				ame		
Address (City, State	, Zip)					
Phone Number Email						
Local Affiliate			Re	cruiter		
CREDIT CARD INFO			<u> </u>	ess (City, State, Zip)		
Card Number			Exp	oirationSe	ecurity Code	